


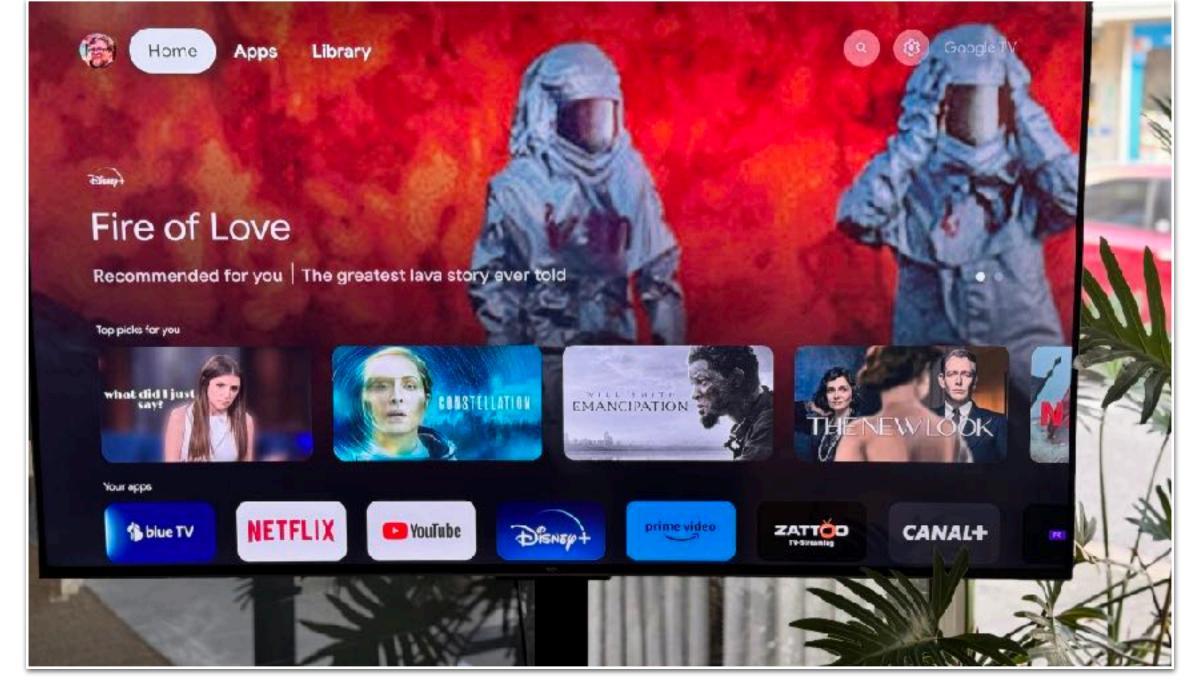
## AGAME




1) FIND THE REMOTE



2) TURN ON THE TV



3) HOORAY



4) MOVE WITH ARROWS TO THE BLUE TV APP



5) SELECT BLUE SPORT USING THE ARROWS



6) SELECT THE GAME YOU WANT TO WATCH

## TURNING OFF



1) TURN OFF THE TV



2) PUT THE REMOTE BACK WHERE IT BELONGS

## **REMARKS**

- Be careful when rolling the TV around.
- We have a blue TV sports subscription, so many sports should be available.
- Please keep the TV turned away from the street, so that we do not attract a crowd.
- Do always put the remote back where it belongs, we know who you are.